

Project Activity Report

DECEMBER 2024



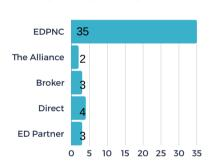


STATS OVER THE PAST MONTH

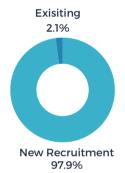
The EDC received **14** new projects/RFIs (request for information) in December and submitted sites/buildings for **10** of the new requests. There were **0** client/consultant site visits or meetings in December.

Project Activity Highlights 📶

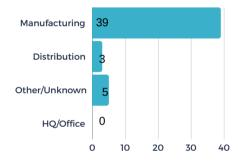
PROJECTS BY SOURCE



PROJECTS BY TYPE



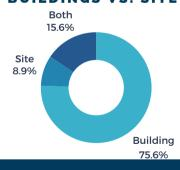
PROJECTS BY INDUSTRY



OF PROJECTS BY LOCATION



BUILDINGS VS. SITE - %



党 169

\$

77M

average investmer



31
average acres per p

47%

companies outside of the U.S.